

Aligna®

Automated Laser Beam Alignment and Stabilization System

- fully automated high precision beam alignment
- self learning parameter settings
- modular system, control of up to 4 beams, all wavelengths
- 2D and 4D scanning (position X,Y, angle X,Y)

Applications

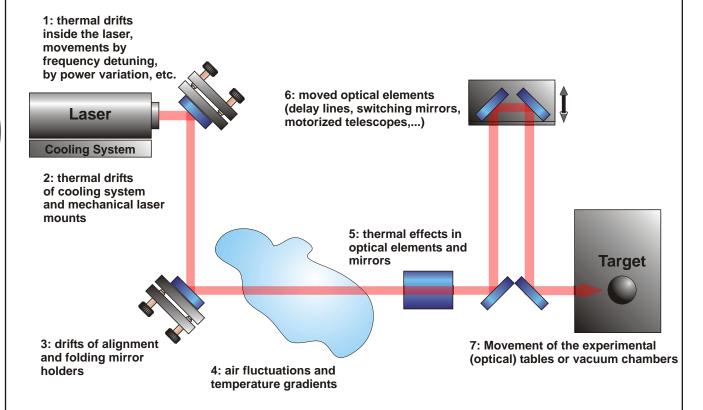


- High precision material processing
- Compensation of drifts and air fluctuations
- Compensation of disturbance by moved optical components (Delay Lines, Tuning Elements, Zoom Optics,...)
- Switching of one laser between several applications
- Multi-dim scans for characterization of optical setups
- Automatic coupling / optimization to single-mode fibers or to High Harmonic Generation Capillaries
- Complete auto-alignment after laser replacement
- Laser / experiment at different optical tables or rooms
- **Trepanning Optics: Compensation of laser drifts**



Principle of Operation

Laser beams, used in an experiment or in industrial applications, can move in space for many reasons:



- cw and pulsed lasers: rep rate 0.1 Hz ... 200 MHz / cw
- modular system, up to 4 beams controlled by one device
- servo loop accuracy: <1 μm, <1 μrad (down to 10 ... 100 nm)*
- very large scan range: > 18° ***
- all wavelengths (with standard detectors: 380 ... 1100 nm, with special detectors 180 nm ... 10 µm, even THz), any beam diameter
- high speed: up to 5 kHz servo bandwidth**
- · several combinations of motorized and piezo-driven actors
- fully computer control (USB, serial, Ethernet) and fully autarkic operation
- · connection of external measurement devices (power meters, PDs, ...)
- * with "OneInch" piezo actors
- ** with "OneInch" piezo actors, small mirrors
- *** with motorized mirror mounts "Aligna 40"



PSD 4D e:

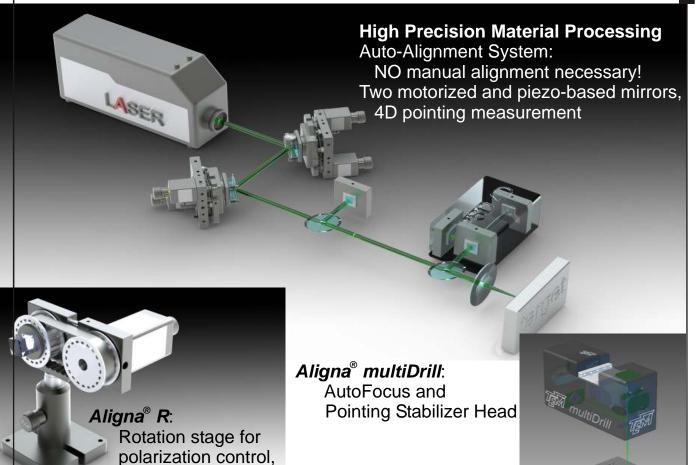
Position Sensitive Detector 4D: Position X,Y, Angle X,Y

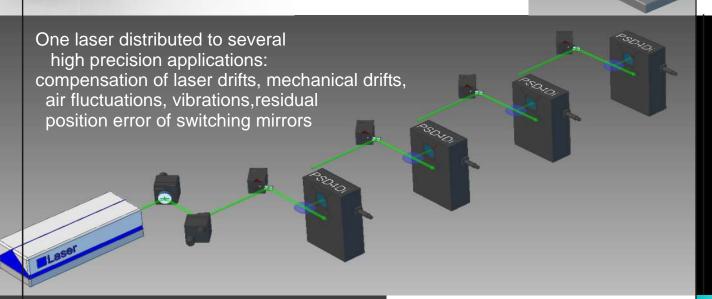


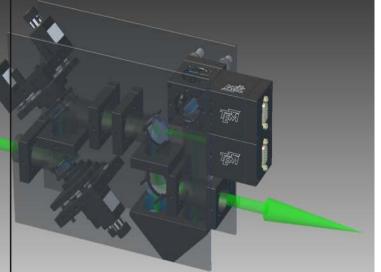
Visualization and Control System

- logging of pointing and power
- several beams simultaneously
- automatic learning of opto-mech setup









intensity stabilization

Aligna® StabBoxx:

Compact All-In-One Laser Beam Stabilizer:

- 4D beam control by two motorized and piezo-based actuators
- 4D pointing measurement for pointing servo control

very easy integration into existing setups



Modular System: Electronic Components

lign

Aligna® 4D: 19" Rack Control Electronics

- modular system: up to 4 independent control modules, 4 beams (4 SPM modules)
- μController 32 bit, interfaces: USB, Serial, (Ethernet opt.)
- LCD menu user guidance, user-definable keys
- Software package for visualization and PC control
- Supply for motor-driven and piezo-based actuators (up to 24 piezo actors, up to 8 motors, up to 16 loads)



Signal Processing Plug-In Module

- for connection of one PSD 4D, two PSD 2D, or other measurement heads (power meters, photo diodes, temperature, ...)

SPM-P: Add-on to SPM, for use of Piezo Servos

- including four fast servos for piezo actuators (or AOM scanner)
- μC-controlled state variable filters for compensation of piezo resonances

SPM-SH: Add-on to SPM, for use of Slow-RepRate Pulsed Lasers

- Sample&Hold / Mixing circuitry, incl. pulse signal normalization
- repetition rates: 0.1 Hz ... 30 kHz (>30 kHz: no SPM-SH needed)

SPM-ADDA: Signal Processing Plug-In Module for external devices

- for additional analog and digital inputs and outputs
- input signals from power meter heads, photo diodes, temperature sensors
- output signals to shutters, external devices, control systems
- 8 analog inputs (+/- 10 Volts), 8 analog outputs (+/- 10 Volts), 8 TTL I/O

PiezoDriver: Piezo Actor Driver Module

- eight (max. 12) piezo-based actors (4 x "OneInch", e.g.) per module
- 0...150 V, 50 mA standard (0...95V, 0...500 V,... on demand)

µStp Driver: Micro Stepping Driver Module

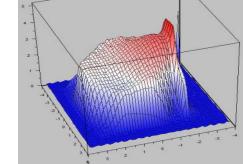
- including 8 power amplifiers, each 1 A max
- four motorized linear actors (or micro-stepping motors) 2x Aligna40 or Aligna60, e.g.,
 - or 4x AlignaLin or other (std. or microstepping) motors
- other loads, like peltier coolers (TEC), relays, shutters, diode lasers

Aligna IO: Digital IO for communication with SPS, PLC (or other control systems)

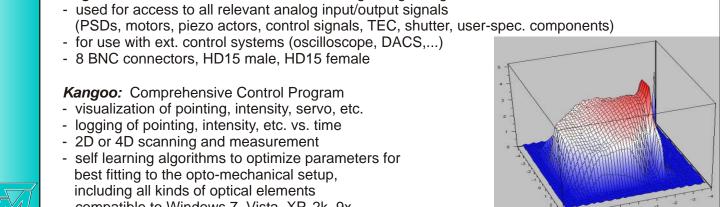
- used for status, error, station control
- LEDs for indication of all input/output levels
- standard SUB-D 25 (female) connector
- 4 (6, 8) opto-coupled inputs (TTL compatible, 0...24V, voltage/current)
- 4 (6, 8) relay-coupled outputs (complete galvanic de-coupling, 0.5A max.) alternatively 4 (6,8) FET outputs

Aligna Con: BNC Connection Box for analog or digital signals

- compatible to Windows 7, Vista, XP, 2k, 9x







Aligna®

PSD 4D i: Position Sensitive Detector "industrial"

- 4D measurement of position X,Y and angle X,Y
- cw and pulsed lasers (test beam pow. cw: 100 μW...10 mW, pulsed: >10 nJ)
- high accuracy: < 1 μm, < 1 μrad

PSD 4D e: Position Sensitive Detector "experimental"

- like "PSD 4D i", but discrete components
- can be easily adapted to experimental setup or to even higher accuracy: < 10 nm, < 10 nrad

PSD 2D: Position Sensitive Detector 2D (cw or pulsed)

- individual use, or combined for 4D detection
- std. wavelength: 380...1100nm special versions 180 nm...2600 nm

Aligna 40: Motorized Mirror Mount 40x40 mm

- two ultra microstepping linear actors
- manual actuation by knurled knobs
- reference optical encoder for both axes
- several fixing methods for mirrors (or other components)
 (1", 1/2", 2", and others, any thickness)

Aligna 60: Motorized Mirror Mount 60x60 mm

- same as Aligna 40, larger size, preferred for 2" mirrors)

Aligna MoPiA 40: Motorized + Piezo Actors

- compact combination of *Aligna 40* and *BeamScan OneInch*

Aligna Lin: Motorized Linear Stage

- application: auto-focussing optics
- linear travel: 7 mm (more on demand)
- various adapters for optical components
 - 1" lenses or other components
 - M9x0.5 mm objectives (and others)
- optical reference pos. detection

BeamScan OneInch: Piezo-based XY scanner

- 1.25 mrad, max. 1.5 kHz
- fitting to standard 1" mirror mounts

BeamScan HS: Piezo XY scanner with high stroke

- for auto-coupling to Single-Mode Fibers
- high stroke: up to 2x100 mrad, 0.5 kHz
- opt: man. or motorized focussing for SM fibers

BeamSwitch DC: Beam Switch and Shutter

- Precision beam switch, double ball bearings, adjustable limits
- feedback signal (optical encoder) for valid action in both positions
- beam diameter < 10 mm, beam dump or high reflecting mirror
- no heat dissipation in both positions (current pulse control)





Dimensions:

control electronics in 19-rack
Aligna40 motorized mirror mount
Aligna60 motorized mirror mount
PSD4Di:
484 x 343 x 150 mm
40 x 40 x 63 mm
60 x 60 x 63 mm
100 x 147 x 47 mm
200 x 110 x 60 mm

Interfaces:

protocol:

USB, RS232 serial, (Ethernet optional) clear text ASCII commands, internal script language

including visualization and measurement software incl. user-spec .adaptations, LabView VIs available

Aligna® Control Unit

μC:

Electrical supply: Power consumption:

32 Bit MC68332

100...120/200..250 VAC, 50/60 Hz (24V DC opt.)

< 97 W (72 W typ.)

Servo bandwidth (4D):

Number of calculation modules: Number of piezo amplifier modules: selectable, 0.1 Hz...20 kHz

1 to 4 (up to 8 PSD2D or 4 PSD4D)

1 or 2 (8 ... 24 HV channels)

Number of motor driver modules: Output voltage of piezo amps: 1 or 2 (2 to 4 mictrostepping motors/actuators) std: 0...150 V, active limitation (0..500V, 0..95 V opt.)

Subject to change without notice

Development, Manufacturing and Distribution



03/2011

TEM Messtechnik GmbH Grosser Hillen 38 30559 Hannover (Germany)

tel +49 (0)511 51 08 96 -30 fax +49 (0)511 51 08 96 -38 info@TEM-Messtechnik.de

www.TEM-Messtechnik.de

